

Enable Stock ItemsWith Rack or BIN

Tally9 Services

Address : Up Stair Door No: 16-399-8-6-2 Ghouse Nagar – A.P State -516001

Website : www.tally9services.com

Contact : +91 8341772407

Email : <u>tally9services@gmail.com</u>

Note:

Important!

As a Best Practice it is Advisable to Take Back Up of Your Company Data Before installing the Add-on

Setup Guide

- 1. Shut down and Restart Tally ERP & Tally Prime and open your company.
- 2. Activate the Add-on

For Tally ERP and Tally Prime

Go to Gateway of Tally > F1 > TDL & Add-on > F6:Add-on Features

Set "Yes" to the options

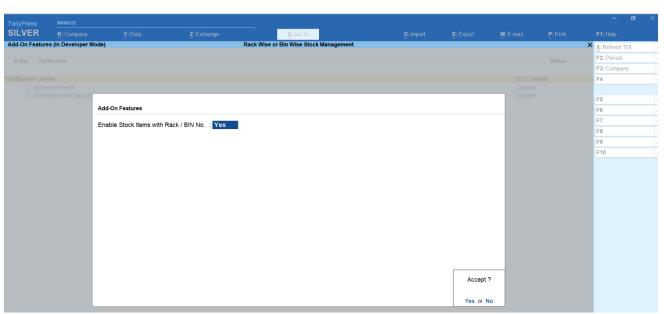
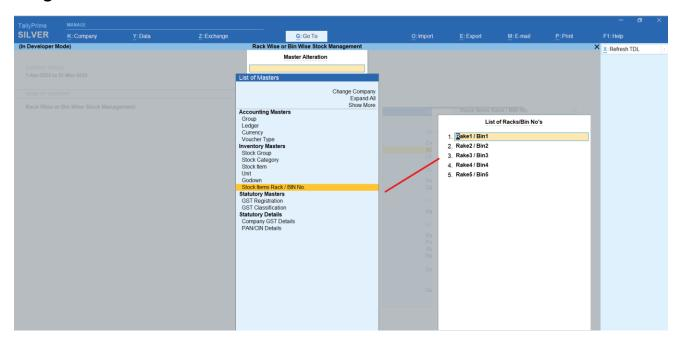


Image-2



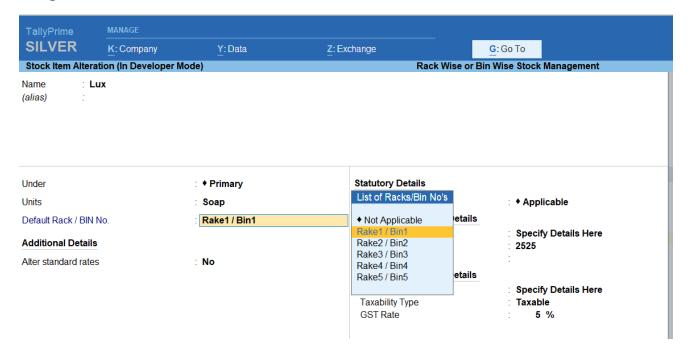
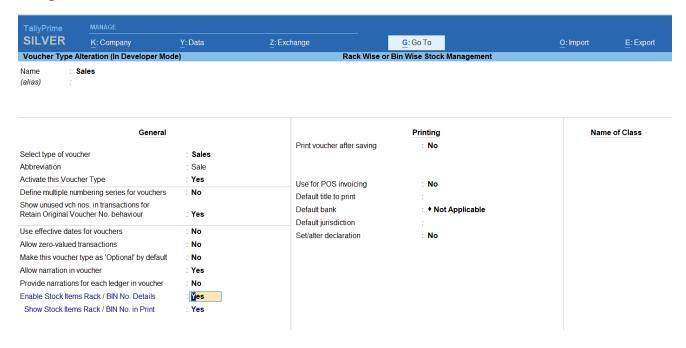


Image-4



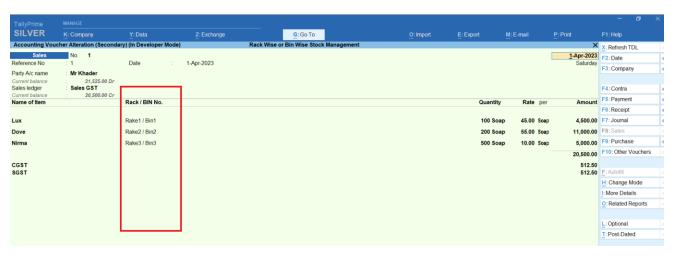
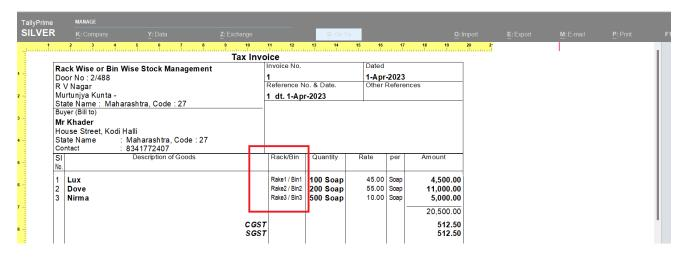
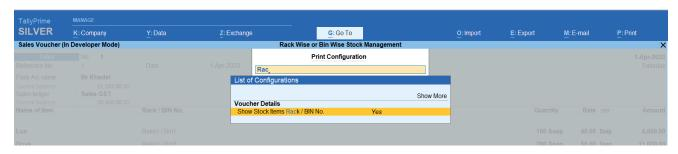


Image-6





FAQ

Which version/release of TallyPrime does the add-on support?

This add-on will work only from TallyPrime Release 1.0 above

How will I get support for this add-on?

For any Functional support Requirements Please do write to us on www.tally9services.com or call us at +91 83417 72407. Alternatively, you can send a support query to support@tally9services.com

If I need some enhancements / changes to be incorporated for the add-on, whom should I contact?

Please to write to us on tally9services@gmail.com with your additional requirements and we will revert to you in 24 business hours.